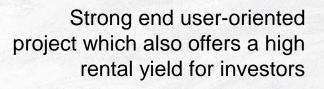
DAMAC



DAMAC HILLS 2

^{*} All details and price are subject to availability









Competitive price point and PSF

For long term investors, strong appreciation opportunities as the location matures and is fully populated

2

WHY ELO?



Completion date of June 2027

Part of Damac's largest ready community, with access to all the amenities of the community, along with amenities within the building





Easy access to entry / exit points of the community

^{*} All details and price are subject to availability

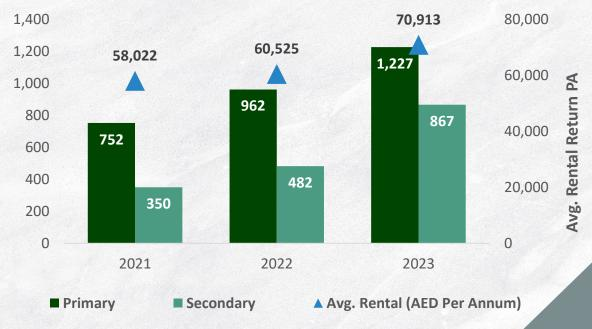
D2 COMMUNITY PERFORMANCE

KEY TAKE AWAY

- The community recorded a total sale of 11,806 units since the inception of the community.
- Of which close to 1,700 units have been sold in secondary market in the last three years.
- ➤ 2023 recorded a surge in secondary sales due as the community started to offered higher yield attracting higher demand from

investors and end-users alike.

Primary (Buying) vs Secondary (Selling)



Source: DLD & Property Monitor Rental Index



^{*} All details and price are subject to availability

RENTAL PERFORMANCE (2023)





Rental Yields

Configurations	Yield Range
1 BR	7.5% - 8.5%
2 BR	7.5% - 8.5%

^{*} Yields are calculated based on the current rentals returns, may vary as per market conditions

KEY TAKE AWAY

- > Demand from end users to shift from studios and 1 BR to higher configurations is driving the rental yields for DAMAC Hills 2 community.
- > On the apartment side 2 BR configuration is the most sought-after rental property in DAMAC Hills 2 with 44% rental appreciation in three quarters.

DAMAC HILLS 2 – APARTMENTS PERFORMANCE







Configuration Wise Off Plan Apartment Growth



KEY TAKE AWAY

- ▶ Damac Hills 2 off plan apartments average PSF registered a robust growth of 16% as of Q4 2023 over 2021.
- > 2 BR apartment type recorded 37% growth in rental values over the last three years.

COMPETITION BENCHMARKING



1 BR Configuration (AED PSF)*

Project Name	Min Sq. ft	Max Sq. ft	Min SA PSF	Avg. SA PSF
SYMPHONY by Nshama – Town Square	648.1	648.1	1,219	1,219
FIA by Nshama - Town Square	626.2	631.9	1,166	1,236
ORA by Nshama – Town Square	624	686	1,227	1,243
DAMAC Hills 2 - Elo	525	646	1,047	1,195

2 BR Configuration (AED PSF)*

Project Name	Min Sq. ft	Max Sq. ft	Min SA PSF	Avg. SA PSF
SYMPHONY by NSHAMA - Town Square	955	972	1,118	1,127
FIA by Nshama - Town Square	1,011.05	1,193.5	1,138	1,138
ORA by Nshama – Town Square	1,010.19	1,186.94	1,139	1,161
DAMAC Hills 2 Elo	775	1,709	1,058	1,201

^{*} All details and price are subject to availability

^{*}Note: Competition Prices are based on recent transactions on property monitor and market quoted prices and may vary

DAMAC

LOCATION

DAMAC HILLS 2





^{*} All details and price are subject to availability





MINUTES FROM IT ALL













Total 8 elevators

(4 for each wing)

1 Service elevator

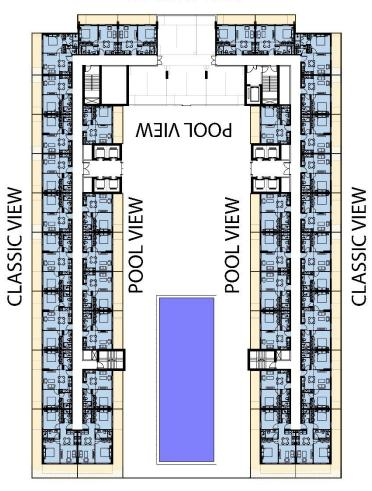
4 Emergency staircases



UNIT LAYOUTS

ELO3

CLASSIC VIEW



PARK VIEW

Level 1





1 BEDROOM | TYPE A1

Sellable Area: 525 SQFT

49 SQM





1 BEDROOM | TYPE B2

Sellable Area: 646 SQFT

60 SQM





2 BEDROOM | TYPE A2

Sellable Area: 775 SQFT

72 SQM





2 BEDROOM | TYPE B2

Sellable Area: 948 – 1078 SQFT

88 - 100 SQM



INTERIOR DESIGN

ELO3

LIVING & DINING






^{*} All details and price are subject to availability

LIVING & DINING






^{*} All details and price are subject to availability

BEDROOM





^{*} All details and price are subject to availability

BATHROOM





BALCONY





F&A



Common Areas

- Lobby with a concierge desk offering 24 hours services
- Gym with separate Male/Female changing rooms
- Swimming pool
- Elevators for all floors
- Security access control for common areas

Unit Features

- Balconies as per unit plan
- Centrally air conditioned
- Satellite TV and telephone connections points
- Wardrobes in bedrooms

Living & Dining

- Double glazed windows
- Ceramic tiled floors throughout
- Painted Plastered Walls and Soffit

Kitchen

- Kitchen cabinets with countertops, refrigerator, washing machine, hob and oven.
- Ceramic Tiled Floors
- Painted Plastered Walls
- Laminated Kitchen Cabinet
- Stone Countertop

Bathroom

- Floor/Wall Ceramic Tiles.
- Shower or bathtub with over shower in each bathroom.
- Vanity Units and Mirrors.

Maintenance

 Owners Association to manage the maintenance and upkeep of the common facilities in the building.



AMENITIES

ELO3

BBQ AREA



POOL



SWIM UP BAR



CLIMBING WALL





AQUA SPORTS



GYM



KIDS PLAY AREA



OUTDOOR CINEMA





DAMAC

PRICING & PAYMENT PLAN

ELO3



UNIT TYPOLOGY & PRICING LIST

ELO:	3		Area (Sq. Ft.)		Pr	ice (AED)	AVG. PSF	
Туре	Unit	Min	Max	Avg	Min	Max	Avg	AVG. 131
1 BR	390	528	646	552	580,000	830,000	699,000	1,249
2 BR	167	773	1,084	861	855,000	1,494,000	1,090,000M	1,262
Total	557							



FLOOR CONFIGURATION

FLOOR	1 BR	2 BR	TOTAL
1	26	11	37
2	28	12	40
3	28	12	40
4	28	12	40
5	28	12	40
6	28	12	40
7	28	12	40
8	28	12	40
9	28	12	40
10	28	12	40
11	28	12	40
12	28	12	40
13	28	12	40
14	28	12	40
TOTAL	390	167	557



Description	Milestone Event	Value %
Deposit	Immediate	20
1st Instalment	Within 3 month(s) of Sale Date	1
2nd Instalment	Within 4 month(s) of Sale Date	1
3rd Instalment	Within 5 month(s) of Sale Date	1
4th Instalment	Within 6 month(s) of Sale Date	1
5th Instalment	Within 7 month(s) of Sale Date	1
6th Instalment	Within 8 month(s) of Sale Date	1
7th Instalment	Within 9 month(s) of Sale Date	5
8th Instalment	Within 10 month(s) of Sale Date	1
9th Instalment	Within 11 month(s) of Sale Date	1
10th Instalment	Within 12 month(s) of Sale Date	1
11th Instalment	Within 13 month(s) of Sale Date	1
12th Instalment	Within 14 month(s) of Sale Date	1
13th Instalment	Within 15 month(s) of Sale Date	1
14th Instalment	Within 16 month(s) of Sale Date	1
15th Instalment	Within 17 month(s) of Sale Date	1
16th Instalment	Within 18 month(s) of Sale Date	5



ACD: JUNE 2027

17th Instalment	Within 19 month(s) of Sale Date	1
18th Instalment	Within 20 month(s) of Sale Date	1
19th Instalment	Within 21 month(s) of Sale Date	1
20th Instalment	Within 22 month(s) of Sale Date	1
21st Instalment	Within 23 month(s) of Sale Date	1
22nd Instalment	Within 24 month(s) of Sale Date	1
23rd Instalment	Within 25 month(s) of Sale Date	1
24th Instalment	Within 26 month(s) of Sale Date	1
25th Instalment	Within 27 month(s) of Sale Date	1
26th Instalment	Within 28 month(s) of Sale Date	1
27th Instalment	Within 29 month(s) of Sale Date	1
28th Instalment	Within 30 month(s) of Sale Date	1
29th Instalment	Within 31 month(s) of Sale Date	1
30th Instalment	Within 32 month(s) of Sale Date	1
31st Instalment	Within 33 month(s) of Sale Date	1
32nd Instalment	Within 34 month(s) of Sale Date	1
33rd Instalment	On 80% completion	5
34th Instalment	On 90% completion	5
35th Instalment	On Completion	30
	Total	100



REGULAR PAYMENT PLAN

Description	Milestone Event	Value %
Deposit	Immediate	20
1st Instalment	Within 3 month(s) of Sale Date	1
2nd Instalment	Within 4 month(s) of Sale Date	1
3rd Instalment	Within 5 month(s) of Sale Date	1
4th Instalment	Within 6 month(s) of Sale Date	1
5th Instalment	Within 7 month(s) of Sale Date	1
6th Instalment	Within 8 month(s) of Sale Date	1
7th Instalment	Within 9 month(s) of Sale Date	8
8th Instalment	Within 10 month(s) of Sale Date	1
9th Instalment	Within 11 month(s) of Sale Date	1
10th Instalment	Within 12 month(s) of Sale Date	1
11th Instalment	Within 13 month(s) of Sale Date	1
12th Instalment	Within 14 month(s) of Sale Date	1
13th Instalment	Within 15 month(s) of Sale Date	1
14th Instalment	Within 16 month(s) of Sale Date	1
15th Instalment	Within 17 month(s) of Sale Date	1
16th Instalment	Within 18 month(s) of Sale Date	8

ACD: JUNE 2027

17th Instalment	Within 19 month(s) of Sale Date	1
18th Instalment	Within 20 month(s) of Sale Date	1
19th Instalment	Within 21 month(s) of Sale Date	1
20th Instalment	Within 22 month(s) of Sale Date	1
21st Instalment	Within 23 month(s) of Sale Date	1
22nd Instalment	Within 24 month(s) of Sale Date	1
23rd Instalment	Within 25 month(s) of Sale Date	1
24th Instalment	Within 26 month(s) of Sale Date	1
25th Instalment	Within 27 month(s) of Sale Date	5
26th Instalment	Within 28 month(s) of Sale Date	1
27th Instalment	Within 29 month(s) of Sale Date	1
28th Instalment	Within 30 month(s) of Sale Date	1
29th Instalment	Within 31 month(s) of Sale Date	1
30th Instalment	Within 32 month(s) of Sale Date	1
31st Instalment	Within 33 month(s) of Sale Date	1
32nd Instalment	Within 34 month(s) of Sale Date	1
33rd Instalment	On 80% completion	5
34th Instalment	On 90% completion	5
35th Instalment On Completion		20
Total		100

^{4%} DLD fee to be paid with immediate deposit

DAMAC

ARCHITECTURE Exterior





